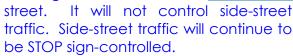
Countdown pedestrian signals will be used at all of the HAWK beacons.



The HAWK pedestrian beacon can be used at a midblock crosswalk or at an intersection crosswalk.

If used at an intersection, the HAWK will only control one of the pedestrian crossings across the main



O.K. TO CROSS

STEADY STAY OUT

PUSH BUTTON FOR

DON'T

START

The HAWK was developed in Tucson to assist pedestrians crossing very busy streets. It uses traditional traffic and pedestrian signal heads, but in a different configuration. The HAWK also includes signs instructing motorists to "STOP ON RED" and pedestrians on how to cross safely.

"Always remember to stop, and look Left, Right and then Left again before crossing."

This publication can be made available in braille, large print, audio tape or cassette tape upon request.

Contact the Street Transportation Department at 602-262-4659 or 602-256-4288 TTY if you would like any of these services.



Visit the Street Transportation Department's webpage at phoenix.gov/streets/index.html for updated information.

High Intensity
Activated
CrossWalK
Pedestrian Beacon


THE "HAWK"





STREET TRANSPORTATION DEPARTMENT

Revised 01/11/10



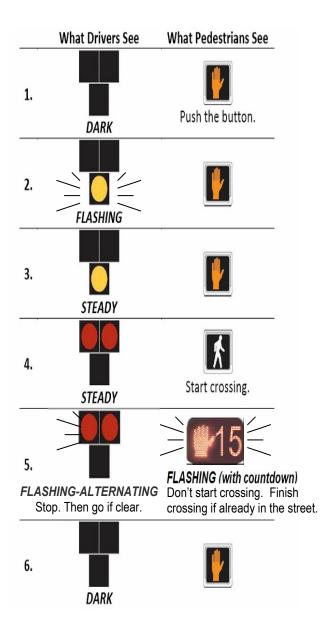
he Phoenix Street Transportation
Department is installing new traffic
control devices to help make crossing
busy streets easier for pedestrians. This
new device is called a **H**igh Intensity **A**ctivated Cross**W**al**K** (HAWK) beacon.

Phoenix faces many challenges providing service for pedestrians wanting to cross busy, wide streets in a safe and efficient manner. Some locations do not meet good spacing requirements for a standard traffic signal, and the amount of pedestrian or side-street traffic is usually not high enough to justify a traffic signal.

The 2009 Manual on Uniform Traffic Control Devices allows the installation of HAWK beacons to improve service for pedestrians. The first two Phoenix HAWKs were activated in August 2009. The city plans to add HAWKs at more pedestrian crossing locations.

The HAWK consists of a RED-YELLOW-RED signal format for motorists. The two red signal indications are placed horizontal to one another and there is one yellow signal centered beneath the red signals. The signals remain off for vehicle traffic until a pedestrian activates the system by pressing a button.

HAWK SEQUENCE



HOW IT WORKS

- 1. When not in use, the vehicle signal indications are dark, and a solid DON'T WALK (raised hand) indication is displayed for pedestrians at the crosswalk.
- **2.** When the pedestrian push button is pressed, the main street vehicle signal indication will flash yellow for several seconds.
- **3.** Next it will display a solid yellow to give motorists enough time to stop at the crosswalk.
- **4.** After the solid yellow interval, the two main street vehicle indications will go to solid red, and pedestrians will be given a WALK (walking person symbol) signal.
- **5.** After the WALK time expires, the two red indications will flash in an alternating pattern while the pedestrians continue across the street (flashing DON'T WALK). When the red signal indications are flashing for main street traffic, motorists may proceed after stopping if the pedestrians have crossed their half of the street.
- **6.** After enough time has passed for pedestrians to complete their crossing, the main-street signal indications will go dark once again, and the pedestrian signal indication will revert to the solid raised hand symbol until the next pedestrian actuation.